









TECHNICAL DATA SHEET STORM KART DUO

With the all new OTL Storm DUO kart, you can create even more excitement at your track. Parents can drive with their kids, instructors can teach students, or you can just have fun with the new dual experience. Perfect for family experiences, training academies, team building and more, this unique kart adds a whole new dimension to your track.



STANDARD FEATURES

- Dual adjustable racing inspired seats with reinforced roll bars
- Dual steering wheel control with individual displays Waterproof
- Boost / Push to pass button Fully programmable boost settings
- \bullet Speakers to simulate F1 engine Volume level is fully adjustable
- \bullet Direct transmission, Limited slip differential Fully integrated with motor
- 48V 14 kW 3 phase permanent magnet AC motor
- Both touchscreens show tachometer, gear setting, and more
- Emergency stop button
- Reverse button
- Dual LED stop light
- Dual Steel tube foot bar / protection

- Adjustable front end geometry
- Double brake cable for redundancy
- Easily removable polyethylene body for service
- Hydraulic braking system with 2 self-ventilated disc brakes
- Double brake pedal for safety and training purposes
- Heavy duty polyethylene high-density (PEHD) bumper system
- Fully encased rear body covering motor, wheels, batteries, etc.
- Wireless control speed of the karts (6 speed settings + Stop function)
- \bullet Temporary shutdown when accelerator and brake are pressed simultaneously
- Rear wheel drive

CONFIGURATION OPTIONS

INDOOR / OUTDOOR	INDOOR	Indoor Setup
	OUTDOOR	Specially equipped with weatherproofing for rain
BATTERY TYPE	LEAD	Standard reliable setup - Four 12v batteries
	LITHIUM	New option, high premium, high capacity

Paddle Shifters

Custom body decal with logo

A LED front lights





BENEFITS OF THE DUO KART

2

DUO PACKAGES

Offer duo packages to your customers and increase you revenue.



ACADEMIES & TRAINING

The perfect kart for academies and training.



SPECIAL NEEDS

special needs by having the second driver assist.



TEAM BUILDING

team building events at your track.

DIMENSIONS AND WEIGHT

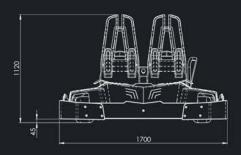
LENGTH

WIDTH

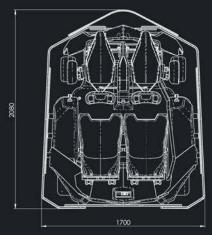
HEIGHT

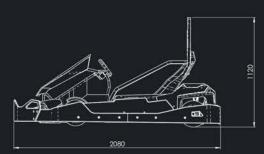
551 LB. (250 KG)

ONLY 11.4" (29 CM) WIDER THAN THE STORM EFD KART

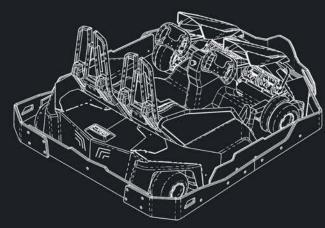








SIDE



PERSPECTIVE

